

# COVID-19 HEALTH & SAFETY PROTOCOLS

AUDI FIS WORLD CUP SKI COURCHEVEL DECEMBER 21.2021

Guidelines and protocols established by event organizers working side by side with the FFS and FIS



Version 10.11.2021

# HEALTH & SAFETY PROTOCOLS

The following protocols were established by the organizing committee for the Women's Alpine Skiing World Cup in Courchevel, working closely with Fédération Internationale du Ski, Fédération Française de ski, and local (Savoie Prefecture and the mayor's office in Courchevel) health authorities in France.

To date, the protocol guidelines are as follows:

- Limit as much physical contact and interaction as possible by establishing sanitary bubbles.
- ✤ A sealed off race area with very strict health and safety protocols.
- ✤ Adhere to physical distancing protocols and protective measures everywhere.
- ✤ Wearing a mask is required at all times, in every area both indoors and outside.
- ✤ A policy of using nasal RT-PCR tests for the RED bubble



## ENTRY REGULATIONS IN FRANCE

For latest information regarding travel restrictions to and from France,

please visit online:

www.diplomatie.gouv.fr

and

www.diplomatie.gouv.fr/en/coming-to-france/coronavirus-advice-for-foreignnationals-in-france/



### COVID-19 UNIT COURCHEVEL SKI WORLD CUP

#### **ADMINISTRATIVE**

#### Medical COVID-19 coordinator:

Dr. Alain Roux Tel. +33 (0)6.01.94.50.43 <u>medical@sportcourchevel.com</u>

Race office: Aurélie Donnet Tel. +33 (0)6.19.91.63.04 <u>contact@sportcourchevel.com</u>



#### **MEDICAL SERVICES**

Medical centers: @Courchevel 1850 Dr. Chedal Tel. +33 (0)479 08 26 40

@Courchevel 1650 Dr. Journoud Tel. +33 (0)479 07 71 64

#### **TESTING CENTER**

By appointment only at the Race office Location and prices will be communicated to you later.

## HEALTH & SAFETY PROTOCOLS

Goals and basic principles:

Protect the health of participating athletes and everyone involved in the event, as well as ensure that all races go as planned



PROTECTION Wearing a mask is required Use hand sanitizer frequently COUPE



**DISTANCING** Always maintain proper physical distancing



**SAFETY & HYGIENE** 

Do not interact with the general public (autographs and selfies are strictly forbidden)



## HEALTH & SAFETY PROTOCOLS

#### Goals and basic principles:



**TESTING** Follow Covid-19 testing protocols Presented above and in

conjunction with the French

**Health Ministry** 

CONFINEMENT

Stay withing one's sanitary bubble and avoid all unplanned or unsafe outside contact



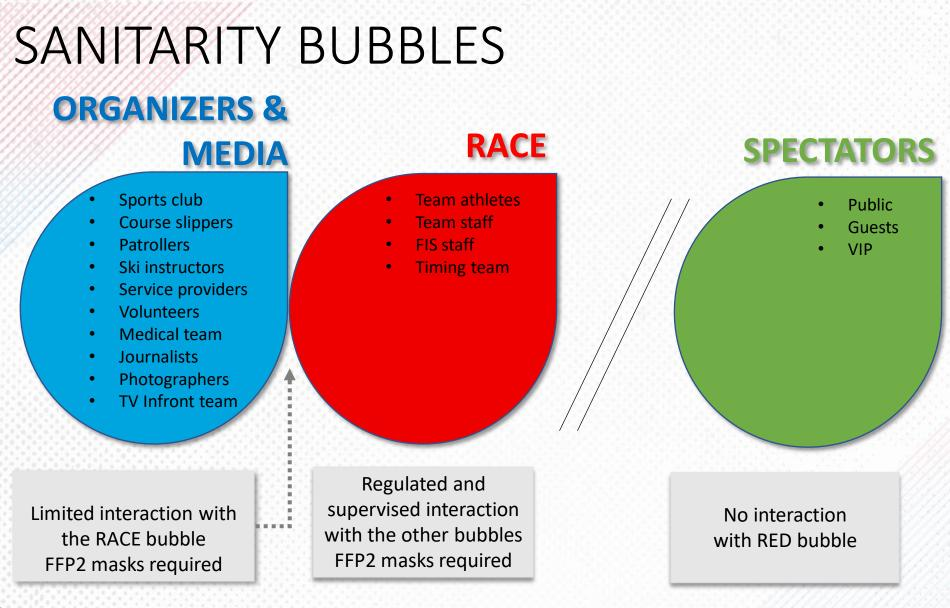
#### TRANSPARENCY

Alert the doctors and organizing committee of any symptoms Identify any contacts at risk

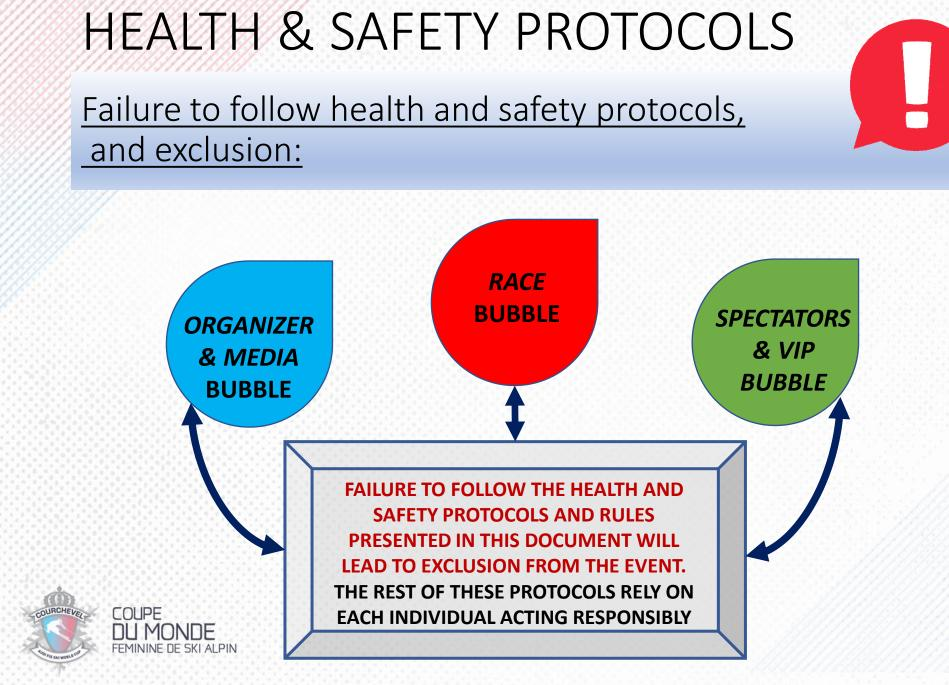


VENTILATION Ventilate any and all enclosed spaces









# TESTING POLICY for RED BUBBLE

- Strict adherence to Health Ministry and ARS protocols.
- 1 nasal RT-PCR test required less than 72 hours before the start of the event for anyone going to the event location to pick up their accreditation.
- Health pass (Greenpass) and RT-PCR test must be uploaded on the FIS PASSPORT SYSTEM.

https://fispassport.fis-ski.com/ Code : FIS2022

Turn in a filled out and signed the FIS questionnaire.
<u>https://fispassport.fis-ski.com/</u> Code : FIS2022

The organizing committee recommends that all people working at the event download the TOUSANTICOVID mobile app.



#### Red bubble :

- Members of the red bubble can access :
  - Race office
  - ✤ Team captains' meeting
  - ✤ Waiting areas
  - Start and finish areas
  - Mix zone
  - Team hospitality
  - Ski lift
  - Jury room

Some red areas may need a restricted area access pass.





#### Red bubble :

- Members of the red bubble must respect these rules :
  - Present a negative PCR test dated less than 72 hours before the accreditation is delivered
  - Wear their accreditation at all time
  - Wear a FFP2 mask (mandatory inside, highly recommended outside)
  - Respect the basic principles (distancing, hand-washing, transparency...)



FACE MASK REQUIRED

### Red bubble (Accommodation and meals) :



- Teams housed on the same floor, access to the hotel's amenities using the stairs (to avoid elevators), try to keep the teams separate from the hotel's other guests
- Maintain appropriate distancing between twin beds
- If possible, a separate and specific entrance for the team
- ✤ An additional cleaning / disinfection schedule before their arrival
- Do not clean rooms when the team members are present (avoid all contact with house keeping personnel)
- Make isolation rooms available if needed
- Specific time for meal dedicated to teams, to avoid contact with other guests
- Prepare dining room before the team arrive



### "RACE" BUBBLE TESTING PROTOCOL

To get accredited, you need to:	<ol> <li>Present the results:</li> <li>For a nasal RT-PCR test &gt;0 test conducted within 72 hours of arrival at the venue</li> <li>Fill out the FIS questionnaire.</li> <li>The results must appear in one's FIS PASSPORT <u>12 hours before</u> the accreditation retrieval area opens for the race sanitary bubble so that the COVID-19 medical coordinator can review and approve them. The accreditation retrieval times will be sent later by email by the race office to the Team Captain.</li> </ol>	To process your FIS passport: https://fispasspor t.fis-ski.com/fis/ Code : FIS2022
After the races:	Contact the race office before your arrival if you need to get tested after the race to leave France. Contact the Courchevel Covid-19 unit medical coordinator if any known symptoms appear.	

The Organizing Committee recommends that you:

Download the "tous anti-covid" (all against covid) application



#### <u>Blue bubble :</u>

Members of the blue bubble can access :

- TV compound
- ENG Media
- ENG Photos
- ✤ Video Wall
- Media center
- Radio center

Some blue areas may have a restricted access



### <u>Blue bubble :</u>

Members of the blue bubble must respect these rules :

#### Have a valid Green Pass – EU to pick-up their accreditation

- Wear their accreditation at all time
- Wear a face mask in the inside areas
- Respect the basic principles (distancing, hand-washing, transparency...)
- It is recommended to wear a face mask outside when the distancing can't be respected



### BLUE BUBBLE TESTING PROTOCOL

To get accredit need to	-	1. Have a valid Green Pass – EU	
After the races:	Contact the race office before your arrival if you need to get tested after the race to leave France. Contact the Courchevel Covid-19 unit medical coordinator if any known symptoms appear.		

The Organizing Committee recommends that you:
 Download the "tous anti-covid" (all against covid) application



#### Green bubble :

- Members of green red bubble can access :
  - Grandstand
  - Partners' village
  - VIP areas
  - Public area
  - Ineos Club House restaurant



### Green bubble :

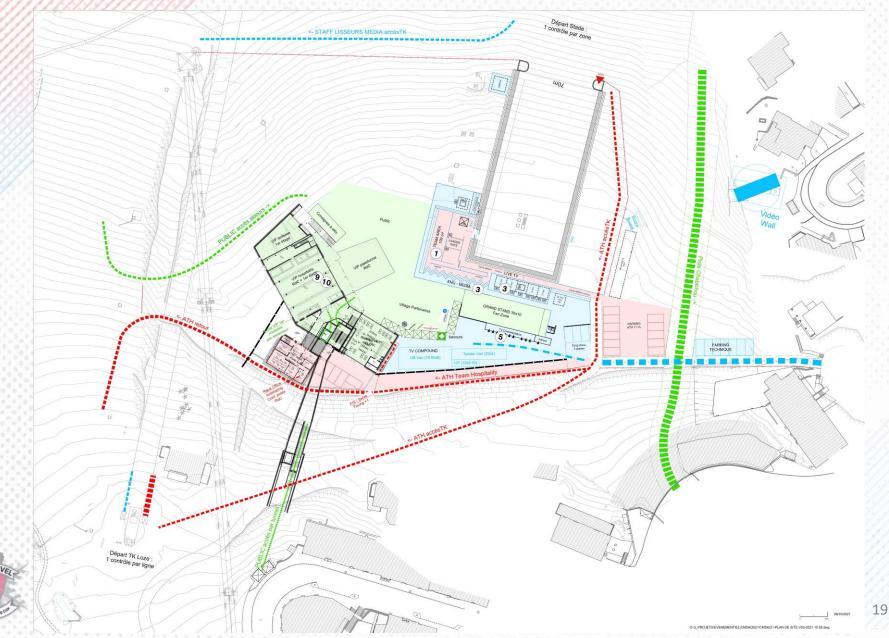
Members of the green bubble must respect these rules :

#### Have a valid Green Pass – EU

- Wear a face mask in the inside areas
- Respect the basic principles (distancing, hand-washing, transparency...)
- It is recommended to wear a face mask outside when the distancing can't be respected



### Finish area, mixed zone, and Team hospitality



### Start area

